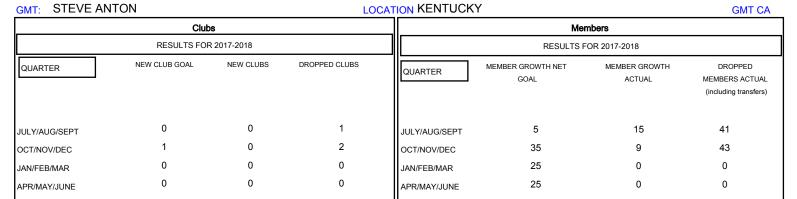
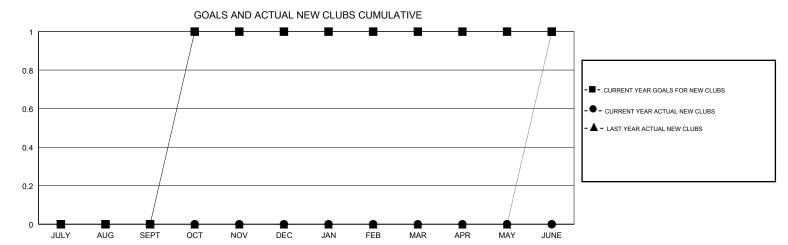


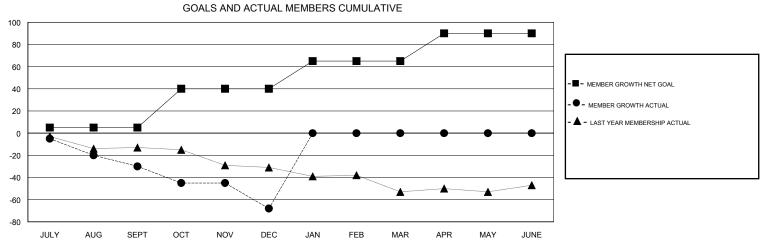
MONTHLY MEMBERSHIP PROGRESS REPORT

District 43 N

Results as of: 12/31/2017







DROPPED CLUBS: 3		9 CLUBS OF 31 ADDED 1 OR MORE NEW MEMBERS	GENDER DISTRIBUTION MALE 497 (68.08%) FEMALE 233 (31.92%)	
DROPPED MEMBERS			Women Percentage Fiscal Year Goal: 35%	
DECEASED	4	CLICK HERE FOR CUMULATIVE MEMBERSHIP DATA	TOTAL FAMILY UNIT MEMBERS	152
CLUB CANCELLED	28			77
OTHER	52		FAMILY MEMBERS PAYING HALF DUES	
TOTAL	84			